

# U ACCESS (IRL) GCA CREDIT LONG/SHORT UCITS

### Monthly Institutional Factsheet | 29.03.2024

Marketing communication for Professional Investors in Switzerland or Professional Investors as defined by the relevant laws, The classification of the fund(s) as per the Sustainable Finance Disclosure Regulation (SFDR) is available on ubp.com or in the latest prospectus.

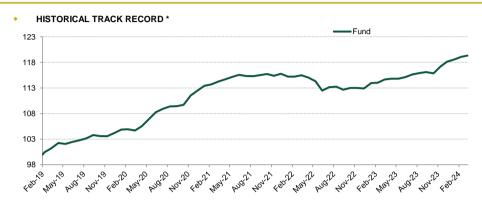
### PERFORMANCE & KEY METRICS

ISIN: IE00BH47QP24 (B - Share USD) NAV: 119.33 USD

PERFORMANCE			
	Fund <sup>1</sup>		
March 2024	0.22%		
YTD	1.03%		
1Y	4.08%		
3Y	4.46%		
5Y	17.87%		
10Y	-		
Since Inception*	19.33%		
2023	4.61%		
2022	-2.48%		
2021	2.91%		

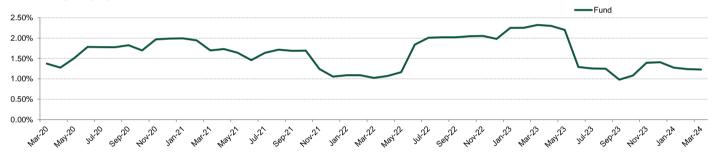
<sup>\*</sup>Inception date : 20.02.2019

The fund is actively managed. Past performance is not a guide to current or future results. See the disclaimer at the end of this document.



\* rebased at 100 Source: UBP; data as at 29.03.2024

### • 1 YEAR-ROLLING VOLATILITY



Source: UBP; data as at 29.03.2024

## **KEY METRICS**

	Fund <sup>1</sup>
Annualised Volatility* %	1.80
Sharpe Ratio*	0.64
Max Drawdown* %	-2.84
<sup>2</sup> Beta Equities*	0.08
<sup>3</sup> Beta Bonds*	0.12
<sup>2</sup> Correlation with Equities*	0.68
<sup>3</sup> Correlation with Bonds*	0.51

	Fund'
Size, in M USD	316
Modified net duration	-0.2
Number of long positions	75
Number of short positions	32
Top 10 Long %	28.2%
Top 10 Short %	-33.9%

Source: Global Credit Advisers, LLC and UBP; data as at 29.03.2024

<sup>\*</sup>Statistics computed over the last 5 years

<sup>&</sup>lt;sup>1</sup> Based on B-Share class net of fees, USD, ISIN:IE00BH47QP24

<sup>&</sup>lt;sup>2</sup> Compared to the MSCI World NR (local)

<sup>&</sup>lt;sup>3</sup> Compared to the Barclays Capital Global Aggregate

### BY SECTOR

	MTD	YTD
Aerospace	0.04%	0.04%
Broadcasting	-0.02%	-0.01%
Cable/Wireless Video	-0.44%	-0.42%
Chemicals	0.00%	0.01%
Consumer Products	-0.07%	-0.09%
Diversified Media	-0.03%	-0.04%
Energy	0.19%	0.34%
Financial	0.00%	0.00%
Food and Drug	0.01%	0.01%
Food/Tobacco	-0.01%	-0.02%
Forest Prod/Containers	-0.05%	-0.08%
Gaming/Leisure	0.08%	0.47%
Healthcare	0.19%	0.14%
Housing	0.10%	0.16%
Information Technology	0.06%	0.11%
Manufacturing	0.02%	0.01%
Metals/Minerals	0.00%	0.00%
Other	-0.15%	-0.30%
Retail	0.01%	0.23%
Service	0.19%	0.29%
Telecommunications	0.00%	0.00%
Transportation	0.06%	0.06%
Utility	0.03%	0.09%
Wireless Communications	0.01%	0.03%
Grand Total	0.22%	1.03%

### BY SIDE

	MID	YIU
Carry	0.33%	0.84%
Long	0.26%	0.62%
Short	-0.37%	-0.43%
Total	0.22%	1.03%

### BY INSTRUMENT TYPE

	MTD	YTD
Loans	0.00%	0.00%
Bonds	0.37%	1.30%
CDS	-0.12%	-0.19%
Equity	-0.03%	-0.08%
Total	0.22%	1.03%

### • BY MOODY'S CATEGORY

	MTD	YTD
Baa and above	0.05%	0.17%
Ва	0.00%	0.15%
В	0.21%	0.57%
Caa	0.49%	0.78%
NR/Below Caa	-0.53%	-0.64%
Total	0.22%	1.03%

Source: Global Credit Advisers, LLC; data as at 29.03.2024

Past performance is not a guide to current or future results. See the disclaimer at the end of this document

Performance contribution figures are shown net of fees.

# TOP POSITIONS

# Top 10 Long Positions

Investment name	Instrument type	Sector	%
LAS VEGAS SANDS CORP 3.200% 08/08/24	Bonds	Gaming/Leisure	6.25%
VISTRA OPERATIONS CO LLC 3.550% 07/15/24 SR:144A	Bonds	Utility	4.70%
SM ENERGY CO 5.625% 06/01/25	Bonds	Energy	3.02%
NABORS INDUSTRIES LTD 7.250% 01/15/26 SR:144A	Bonds	Energy	2.40%
DELTA AIR LINES INC 7.000% 05/01/25 SR:144A	Bonds	Aerospace	2.26%
UBER TECHNOLOGIES INC 8.000% 11/01/26 SR:144A	Bonds	Transportation	2.16%
NCL CORPORATION LTD 3.625% 12/15/24 SR:144A	Bonds	Gaming/Leisure	1.97%
TRANSOCEAN INC 11.500% 01/30/27 SR:144A	Bonds	Energy	1.93%
GLOBAL MEDICAL RESPONSE 6.500% 10/01/25 SR:144A	Bonds	Healthcare	1.76%
CHAMPIONS FINANCING INC 8.750% 02/15/29 SR:144A	Bonds	Service	1.74%
Total			28.2%

# Top 10 Short Positions

Investment name	Instrument type	Sector	%
Short 1	CDS	Other	-22.08%
Short 2	Bonds	Other	-3.08%
Short 3	CDS	Other	-3.00%
Short 4	Bonds	Manufacturing	-1.09%
Short 5	Bonds	Consumer Products	-0.94%
Short 6	Bonds	Healthcare	-0.81%
Short 7	Bonds	Consumer Products	-0.74%
Short 8	Bonds	Manufacturing	-0.74%
Short 9	Bonds	Forest Prod/Containers	-0.73%
Short 10	Bonds	Consumer Products	-0.67%
Total			-33.9%

Source: Global Credit Advisers, LLC; data as at 29.03.2024

# MONTHLY TOP 3 CONTRIBUTORS / DETRACTORS

#### **MAIN CONTRIBUTORS**

Name	Direction	Intrument type	Sector	MTD Contribution*
Global Medical Response	Long	Bonds	Healthcare	0.14%
Champion Financing Inc	Long	Bonds	Service	0.06%
Allied Universal HodlCo	Long	Bonds	Service	0.04%

### MAIN DETRACTORS

Name	Direction	Intrument type	Sector	MTD Contribution*
SFR Group	Long	Bonds	Cable/Wireless Video	-0.03%
Qurate Retail Inc	Long	Equity	Retail	-0.03%
HanesBrands	Short	Bonds	Consumer Products	-0.03%

Source: Global Credit Advisers, LLC; data as at 29.03.2024

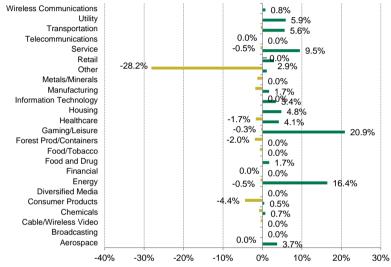
Past performance is not a guide to current or future results. See the disclaimer at the end of this document

# PORTFOLIO EXPOSURES\*

### LONG/ SHORT EXPOSURE

	Long	Short	Net
Current Month-End	83.7%	-43.1%	40.6%

### BY SECTOR



# \* Portfolio Exposures are shown excluding cash & others

Source: Global Credit Advisers, LLC; data as at 29.03.2024

### BY MOODY'S CATEGORY

	Long	Short	Net
Baa and above	15.5%	-4.2%	11.3%
Ва	9.7%	-4.4%	5.3%
В	34.2%	-9.0%	25.2%
Caa	20.2%	-0.5%	19.8%
NR/Below Caa	4.1%	-25.1%	-21.0%
Total	83.7%	-43.1%	40.6%

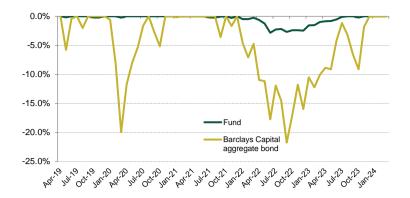
#### BY INSTRUMENT TYPE

	Long	Short	Net
Loans	0.0%	0.0%	0.0%
Bonds	80.4%	-18.0%	62.4%
CDS	0.0%	-25.1%	-25.1%
Equity	3.3%	0.0%	3.3%
Total	83.7%	-43.1%	40.6%

<sup>\*</sup>Performance contribution figures are shown net of fees.

### DRAWDOWN ANALYSIS

Peak	Trough	Drawdown	Recovery Time	Recovery Date
31.12.2021	30.06.2022	-2.84%	14	31.08.2023
31.10.2021	30.11.2021	-0.29%	1	31.12.2021
30.06.2021	31.08.2021	-0.23%	2	31.10.2021
29.02.2020	31.03.2020	-0.23%	1	30.04.2020
30.09.2019	30.11.2019	-0.22%	1	31.12.2019
29.09.2023	31.10.2023	-0.21%	1	30.11.2023
30.04.2019	31.05.2019	-0 19%	1	30.06.2019



Source: UBP; data as at 29.03.2024

### 12 MONTH BETA EQUITY EVOLUTION



Source: UBP; data as at 29.03.2024

# 12 MONTH CORRELATION EQUITY EVOLUTION



Source: UBP; data as at 29.03.2024

### 12 MONTH CORRELATION BOND EVOLUTION



Source: UBP; data as at 29.03.2024

#### **GENERAL INFORMATION**

Name	U Access (IRL) GCA Credit Long/Short UCITS	ISIN⁴ (main share class)	B USD: IE00BH47QP24 B GBP: IE00BH47QS54 B EUR: IE00BH47QQ31 B SEK: IE00BH47QT61 B CHF: IE00BH47QR48
Legal form	Irish open-ended umbrella investment company with variable capital and segregated liability between sub-funds. UCITS compliant	Bloomberg Ticker <sup>4</sup> (main share class)	B USD: UACLSBU ID B GBP: UACLSBG ID B EUR: UACLSBE ID B SEK: UACLSBS ID B CHF: UACLSBC ID
Base Currency	USD	Portfolio Manager	Global Credit Advisers, LLC
Hedged Share Classes	AUD, EUR, CHF, GBP, SEK	Principal Investment Manager	Union Bancaire Privée, UBP SA
NAV Valuation Frequency	Weekly	Management Company	Carne Global Fund Managers (Ireland) Limited
Inception date	20/02/2019	Depositary Bank	BNY Mellon Trust Company (Ireland) Limited
Subscription / Redemption	Weekly ( Wednesday), with 3 business days notice	Administrator	BNY Mellon Fund Services (Ireland) Designated Activity Company
Fees Structure (main share class)	1.05% Management Fee <sup>1</sup> ; 15% Performance Fee with HWM <sup>2</sup> , no hurdle	Auditor	KPMG
Registered Countries <sup>3</sup>	BE, CH, DE, ES, FI, FR, IE, IT, LU, NL, SE, UK, SG		

<sup>&</sup>lt;sup>1</sup> Includes the Portfolio Manager Fee and the Investment Manager Fee.

### DISCLAIMER

This is a marketing document and is intended for informational and/or marketing purposes only. It is intended to be used only by the person(s) to whom it was delivered. It may not be reproduced (in whole or in part) or delivered, given, sent or in any other years without the prior written approval of Union Bancaire Privée, UBP SA or any entity of the UBP Group (UBP). This document reflects the opinion of UBP as of the date of issue. This document is for distribution only to persons who are Professional clients in Switzerfand or Professional clients or an equivalent category of investor as defined by the relevant laws (all such persons together being referred to as "Relevant Persons."). This document is affected only at Relevant Persons and must not be acted on or relied on by persons who are not Relevant Persons. It is not intended for distribution, publication, or use, und be unafwally not is a fine-tend only at Relevant Persons and must not be acted on or relied on by persons who are not Relevant Persons. It is not intended for distribution, publication, or use, und be unafwally under its directed any persons or entity at which it would be unlawful to direct such as document, in particular, this document many not be distribution, publication or use would be unlawful to direct such as document, in particular, this document many not be distribution, publication or use would be unlawful to direct such as document, in particular, this document many not be distribution, publication or use of the under the under the professional clients of the date of its persons who are not Relevant Persons. It is not intended for distribution, publication, or use out do be unafwally under the professional clients in a supplication of the professional clients in Switzerfand or Professional Clients in

Pursuant to Regulation (EU) 2019/2088 of the European Parliament and of the Council of 27 November 2019 on sustainability-related disclosures in the financial services sector (the \*Disclosures Regulation\* or \*SFDR\*), funds are required to make certain disclosures. Funds falling under the scope of Article 6 of the SFDR are those which have been deemed not to pursue an investment at explicitly promotes environmental or social anaeteristics or has sustainable investment as their objective. The investment underlying this financial product do not take into account the EU criteria for environmentally sustainable environmentally interest and the state of the scope of the SFDR are described in the SFDR are described in the prospectus. In addition, unless otherwise specified, all funds apply the UBP Responsible Investment policy, which is available on <a href="https://www.ubp.com/en/investment-expertise/responsible-investment">https://www.ubp.com/en/investment-expertise/responsible-investment</a>

UBP relies on information and data collected from ESG third party data providers which may prove to be incorrect or incomplete. Although UBP applies a proven selection process of such third-party providers, its processes and proprietary ESG methodology may not necessarily capture appropriately the ESG risks. Indeed, data related to sustainability risks or PAI are today either not available or not yet systematically and fully disclosed by issuers, may be incomplete and may follow various methodologies. Most of the ESG factors information is based on historical data that they may not reflect the future ESG performance or risks of the investments

ESG information providers: Although Union Bancaire Privée, UBP SA, ESG information providers (the "ESG Parties") obtain information from sources they consider reliable, none of the ESG Parties warrants or guarantees the originality, accuracy and/or completeness of any data herein. None of the ESG Parties makes any express or implied warranties of any kind, and the ESG Parties hereby expressly disclaim all warranties of merchantability and filmses for a particular purpose, with respect to any data herein. None of the ESG Parties half have any liability for any errors or omissions in connection with any data herein. Purther, without limiting any of the foregoing, in no event shall any of the ESG Parties have any liability for any errors or omissions in connection with any data herein. Purther, without limiting any of the foregoing, in no event shall any of the ESG Parties have any liability for any errors or omissions in connection with any data herein.

Any subscriptions not based on the funds' latest prospectus, KIIDs or KIIDs (as appropriate), annual or semi-annual reports or other relevant legal documents (the "Funds' Legal Documents") shall not be acceptable. The Swiss representative is 1741 Fund Solutions AG, Burggraben 16, 9000 St. Gallen, Switzerland. The Swiss paying agent is Tello. AG, Bahrhofstrasses 4, 6430 Schwyz, Switzerland. The Funds' Legal Documents may be obtained free of charge from Union Bancaire Privée, UBP SA, 96-98 nue du Rhône, P.O. Box 1320, 1211 Geneva 1, Switzerland, as well as from the Swiss representative. The KIID is also available in the local language of each country where the share class is registered and available on UBP Website: <a href="https://hwww.ubp.com/">https://hwww.ubp.com/</a> The English version of the prospectus of the Fund is available on wavelup. December of the Fund is available on wavelup. The fund's management company may decide to terminate the arrangements made for the marketing of its collective investment undertakings in accordance with Article 93a of Directive 2008/65/EC.

### This content is being made available in the following countries:

Switzerland: UBP is authorised and regulated in Switzerland by the Swiss Financial Market Supervisory Authority (FINMA). The head office is Union Bancaire Privée, UBP SA, 96-98 rue du Rhône, P.O. Box 1320, 1211 Geneva 1, Switzerland.

### ubp@ubp.com | www.ubp.com

Inited Kingdom: UBP is authorised in the United Kingdom by the Prudential Regulation Authority (PRA) and is subject to regulation by the Financial Conduct Authority (FCA) and limited regulation by the PRA

France: Sales and distribution are carried out by Union Bancaire Gestion Institutionnelle (France) SAS, a management company licensed by the French Autorité des Marchés Financiers, - licence n° AMF GP98041; 116, av. des Champs Elysées I 75008 Paris, France T +33 1 75 77 80 80 Fax +33 1 44 50 16 19 www.ubpamfrance.com

Luxembourg: through UBP Asset Management (Europe) S.A., a Management Company authorised under Chapter 15 of the Law of 17 December 2010 relating to undertakings for collective investment (the "2010 Law") and an Alternative Investment Fund Manager authorised under the Law of 12 July 2013 (the "AIFM Law"), which manages undertakings for collective investment subject to Part I of the 2010 law and other types of funds which qualify as alternative investment funds. 287-289, route d'Arlon P.O. Box 79 1150 Luxembourg T +352 228 007-1 F +352 228 007-215.

Hong Kong: UBP Asset Management Asia Limited (CE No.: AOB278) is licensed with the Securities and Futures Commission to carry on Type 1 — Dealing in Securities, Type 4 — Advising on Securities and Type 9 — Asset Management regulated activities. The document is intended only for Institutional of Corporate Professional Investor and not for public distribution. The contents of this document nava and a futures Commission in Hong Kong, Investment involves risks. Past performance is not indicative of future performance. Investors should refer to the fund prospectus of the fundance in the fundance is not indicative of future performance. Investors should refer to the fund prospectus of the fundance in the fundance is not indicative of future performance is not indicative of future performance. Investors should refer to the fundance in the fundance in the fundance is not indicative of future performance. Investors should refer to the fundance in the fundance in the fundance is not indicative of future performance. Investors should refer to the fundance in the fundance in the fundance is not indicative of future performance. Investor in the fundance is not indicative of future performance is not indicative of future performance. Investor in the fundance is not indicative of future performance in the fundance is not indicative of future performance. Investor in the fundance is not indicative. The document is intended only for intended on

The contents of this document and any attachments/links contained in this document have been prepared in good faith. UBP Asset Management Asia Limited (UBP AM Asia) and all of its affiliates accept no liability for any errors or omissions. Please note that the information may also have become outdated since its publication. UBP AM Asia makes no representation that such information is accurate, reliable or complete. In particular, any information sourced from third parties is not necessarily endorsed by UBP AM Asia, and UBP AM Asia has not checked the accuracy or completeness of such third-party information.

Singapore: This document is intended only for accredited investors and institutional investors as defined under the Securities and Futures Act (Cap. 280 of Singapore) ("SFA"). Persons other than accredited investors or institutional investors (as defined in the SFA) are not the intended recipients of this document and must not act upon or riely upon any of the information in this document. The financial products or services to which this material relates will only be made available to clients who are accredited investors or institutional investors under the SFA. This document has not been registered as a prospectus with the MAS. Accordingly, this document and any other document or material in connection with the offer or sale, or invitation for subscription or purchase, of this product may not be circulated or distributed, nor may the product be offered or sold, or be made the subject of an invitation for subscription or purchase, whether directly or indirectly, to persons in Singapore other than (i) to institutional investors under Section 274 or 304 of the Securities and Futures Act (Cap. 289) of Singapore ("SFA"), (ii) to relevant persons pursuant to Section 275 or 305 (1), or any person pursuant to Section 275(1) or 305(1), or any person pursuant to, and in accordinate with the conditions specified in Section 275 or 305 of the SFA, (finit) or inheritance with the conditions of the SFA. This advertisement has not been reviewed by the Monetary Authority of Singapore ("SFA"), (iii) to relevant persons pursuant to Section 275 or 305 (1) or the SFA. This advertisement has not been reviewed by the Monetary Authority of Singapore ("SFA").

<sup>&</sup>lt;sup>2</sup> High Water-Mark is the highest peak in value that the investment fund has reached

<sup>&</sup>lt;sup>3</sup> We remind you that depending on the country, certain share classes may or may not be registered. Please inform yourself about them before any subscription.

Subscriptions to shares of the Fund can only be made on the basis of the current Key Investor Information Document (KIID), the full prospectus of the Fund, accompanied by the latest available audited annual report and the

<sup>&</sup>lt;sup>4</sup> Other share classes are available